

Disclaimer



This presentation has been prepared by the management of Bupa Arabia ("The Company"). It does not constitute or form part of, and should not be construed as, an offer, solicitation or invitation to subscribe for, underwrite or otherwise acquire, any securities of the Company or any member of its group nor should it or any part of it form the basis of, or be relied on in connection with, any contract to purchase or subscribe for any securities of the Company or any member of its group, nor shall it or any part of it form the basis of or be relied on in connection with any contract or commitment whatsoever.

The information included in this presentation has been provided to you solely for your information and background and is subject to updating, completion, revision and amendment and such information may change materially. Unless required by applicable law or regulation, no person is under any obligation to update or keep current the information contained in this presentation and any opinions expressed in relation thereto are subject to change without notice. No representation or warranty, express or implied, is made as to the fairness, accuracy, reasonableness or completeness of the information contained herein. Neither Bupa Arabia nor any other person accepts any liability for any loss howsoever arising, directly or indirectly, from this presentation or its contents.

This presentation may include forward-looking statements that reflect the Company's intentions, beliefs or current expectations concerning, among other things, the Company's results of operations, financial condition, liquidity, performance, growth, strategies and the industry. These forward-looking statements are subject to risks, uncertainties and assumptions and other factors that could cause the Company's actual results of operations, financial condition, liquidity, performance, prospects, growth or opportunities, as well as those of the markets it serves or intends to serve, to differ materially from those expressed in, or suggested by, these forward-looking statements. The Company cautions you that forward-looking statements are not guarantees of future performance and that its actual results of operations, financial condition and liquidity and the development of the industry in which the Company operates may differ materially from those made in or suggested by the forward-looking statements contained in this presentation. In addition, even if the Company's results of operations, financial condition, liquidity and growth and the development of the industry in which the Company operates are consistent with the forward-looking statements contained in this presentation, those results or developments may not be indicative of results or developments in future periods. The Company and each of its directors, officers and employees expressly disclaim any obligation or undertaking to review, update or release any update of or revisions to any forward-looking statements in this presentation or any change in the Company's expectations or any change in events, conditions or circumstances on which these forward-looking statements are based, except as required by applicable law or regulation.

The distribution of this document in certain jurisdictions may be restricted by law and persons into whose possession this document comes should inform themselves about, and observe any such restrictions.

This document and any materials distributed in connection with this document are not directed to, or intended for distribution to or use by, any person or entity that is a citizen or resident or located in any locality, state, country or other jurisdiction where such distribution, publication, availability or use would be contrary to law or regulation or which would require any registration or licensing within such jurisdiction.

Agenda

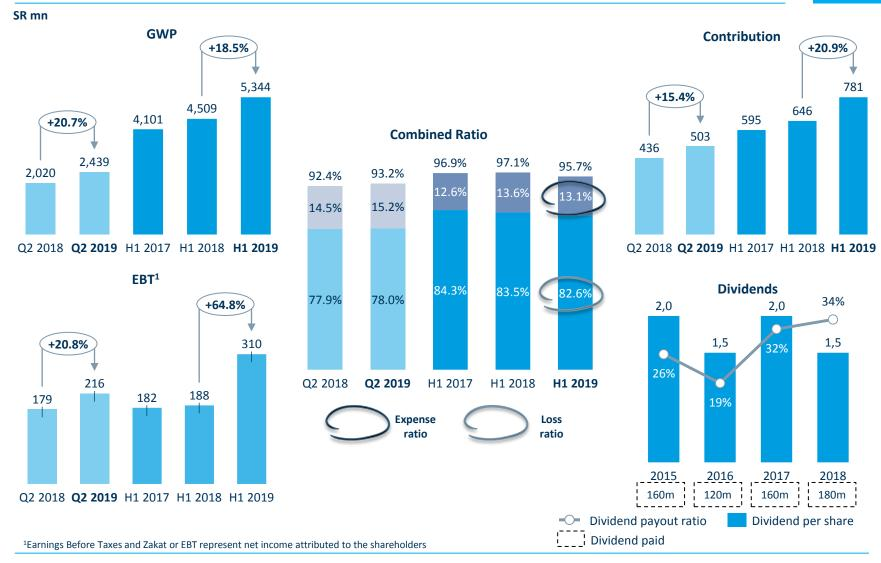


- Financial Performance
- Market Outlook
- Other Highlights
- Abbreviations & Glossary

KPIs

بوبا بوبا

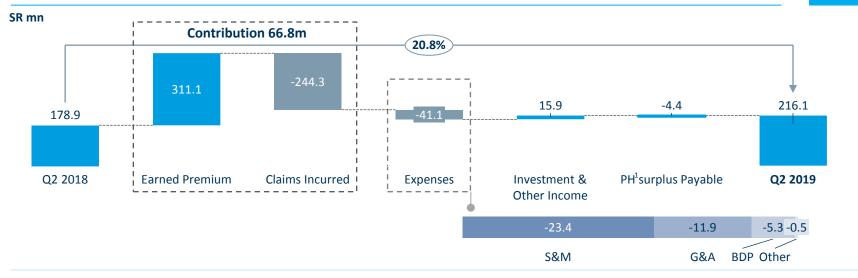
H1 2019 earnings grew by 65% YoY as a result of healthy GWP & combined ratio

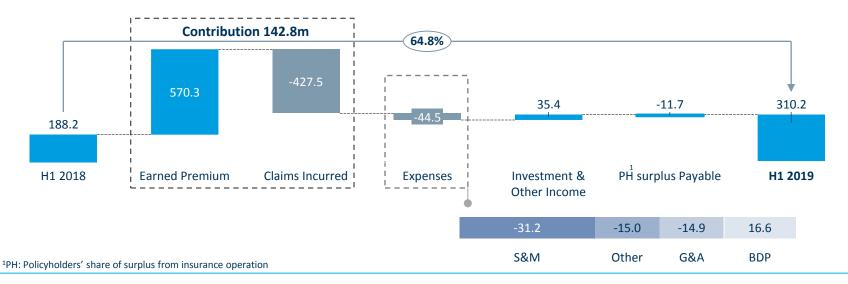


EBT



EBT on the rise through favorable contribution, investment income & collections

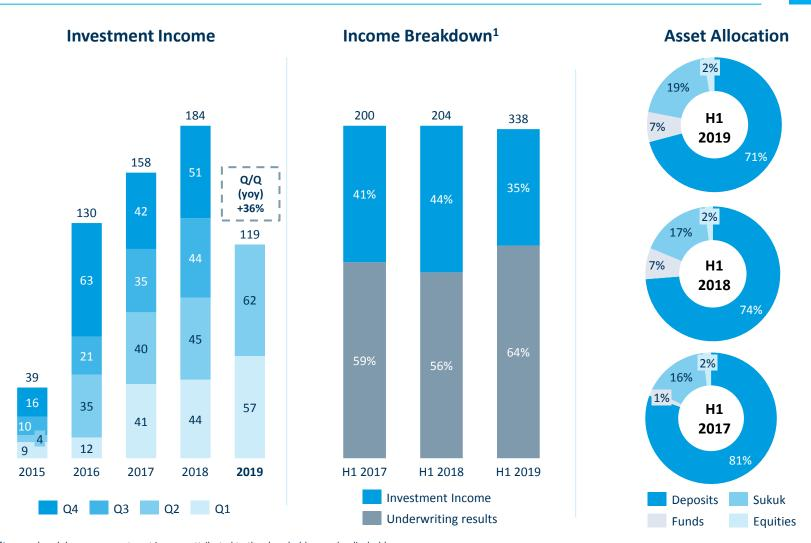




Investment Portfolio and Results



Improved investment income through further portfolio diversification



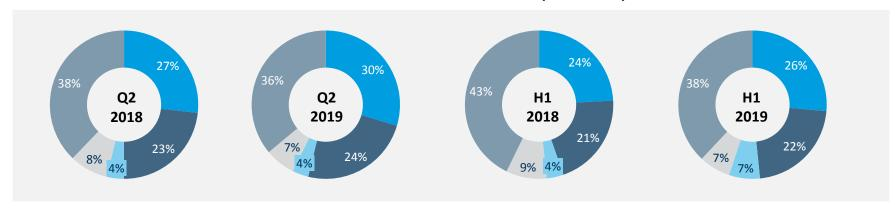
¹Income breakdown represents net income attributed to the shareholders and policyholders

Market Share and Positioning

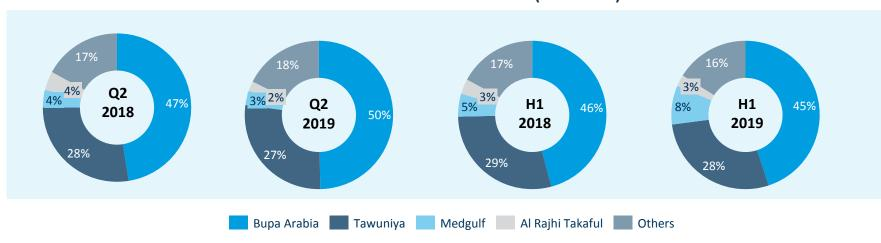


Bupa Arabia is leading the Saudi health insurance market as of H1 2019

Total Insurance Market Share (GWP basis)



Health Insurance Market Share (GWP basis)

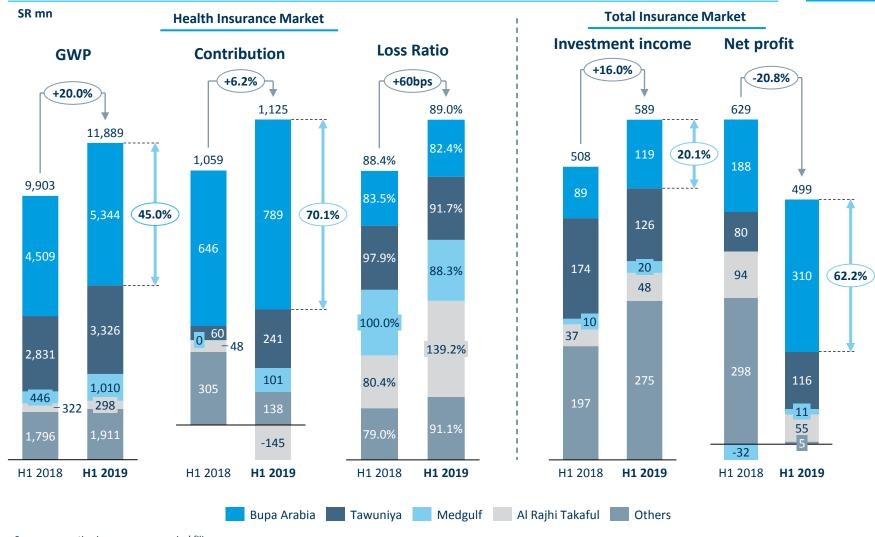


Source: respective insurance companies' filings

Insurance Market Comparative Figures



Bupa Arabia represented 70% of total health insurance market contribution



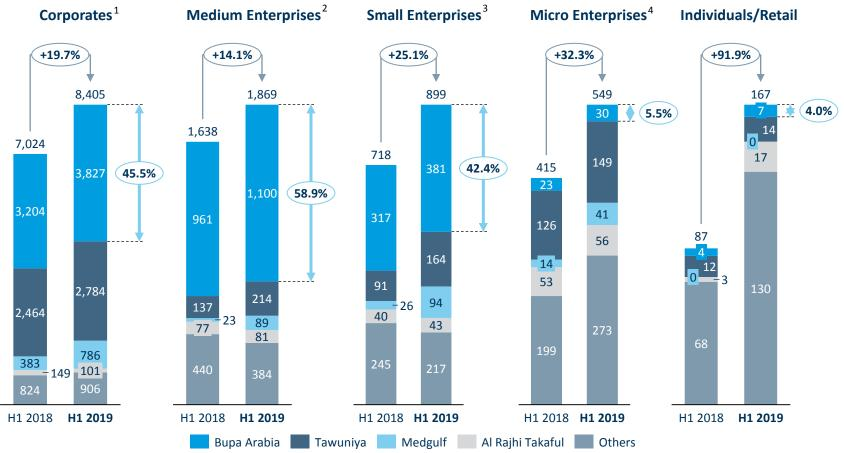
Source: respective insurance companies' filings

GWP Health Insurance Market Segmentation



Bupa Arabia is the preferred health insurer for corporates and SMEs

SR mn



¹⁾Corporates: Number of Employees > 249

Note: Some companies did not report their GWP segmentation for 2018, hence we have estimated Q2 & H1 2019 GWP segmentation for those companies based on their 2019 respective split.

²⁾Medium: Number of Employees 50 - 249

³⁾Small: Number of Employees 6 - 49

⁴⁾Micro: Number of Employees 1 – 5

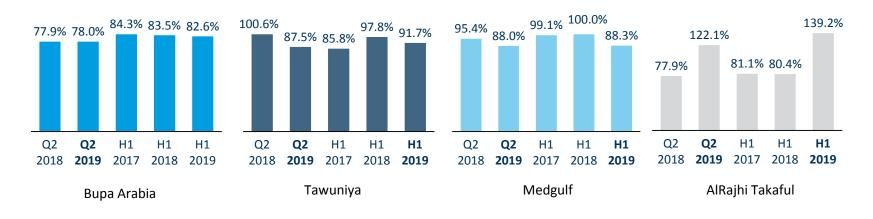
Source: respective insurance companies' filing

Loss Ratio and Technical Reserves

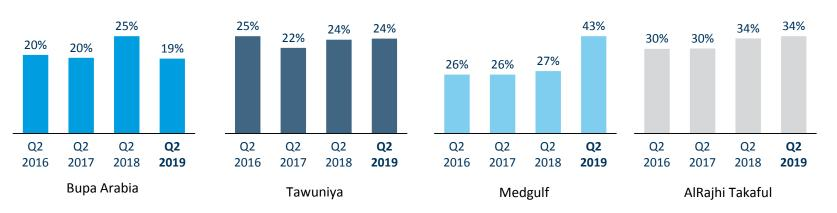


Bupa Arabia reports favorable loss ratios and consistent reserving profile

Loss Ratio - Health Insurance Market



OCP (reserves)/TTM Claims – Health Insurance Market



Source: respective insurance companies' filings

Agenda

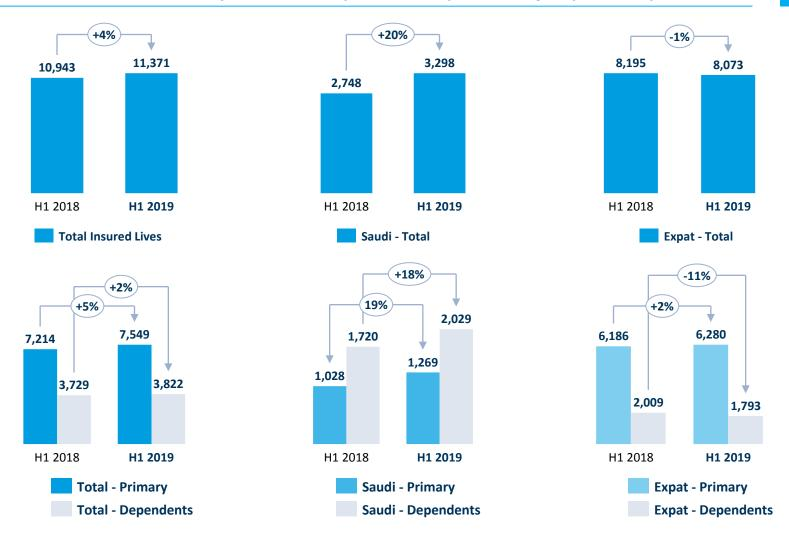


- Financial Performance
- Market Outlook
- Other Highlights
- Abbreviations & Glossary

Saudi Health Insurance Market Trends (1/2)



Insured lives increased by 4% YoY despite the departure of expats' dependents



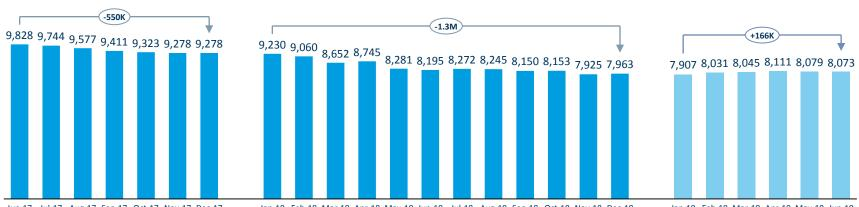
Source: Stats.gov.sa, GOSI, MoL, CCHI, and Bupa Arabia estimates

Saudi Health Insurance Market Trends (2/2)



Expats departure has stabilized in 2019 coupled with soft Saudi enforcement

Expats

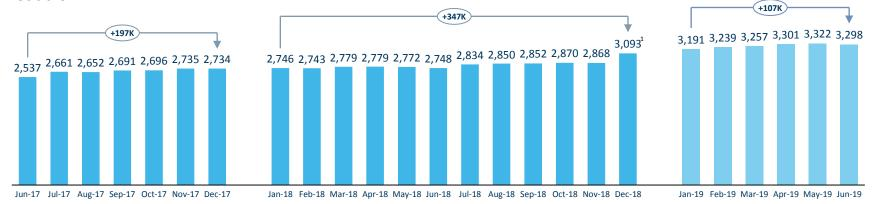


Jun-17 Jul-17 Aug-17 Sep-17 Oct-17 Nov-17 Dec-17

Jan-18 Feb-18 Mar-18 Apr-18 May-18 Jun-18 Jul-18 Aug-18 Sep-18 Oct-18 Nov-18 Dec-18

Jan-19 Feb-19 Mar-19 Apr-19 May-19 Jun-19

Saudis



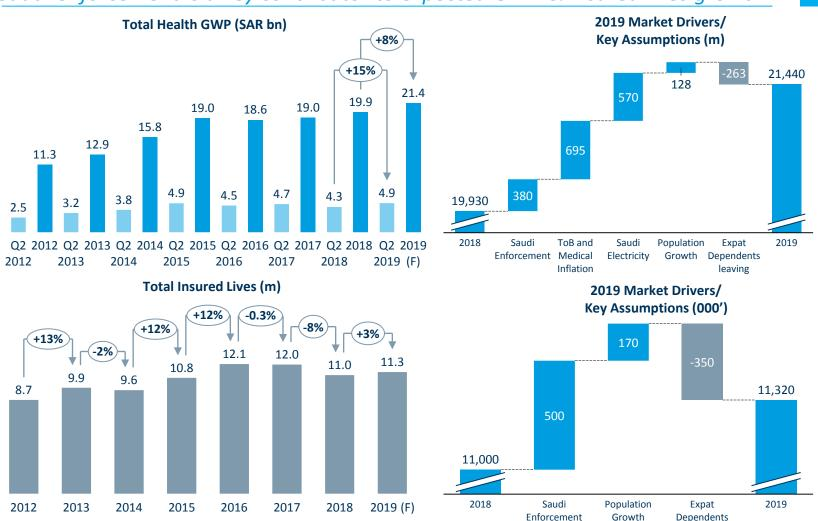
¹Inclusive of c.200k lives from SEC's population that were uploaded into CCHI portal ahead of the start date of their insurance contract (Jan 2019) Source: GOSI & CCHI website

Saudi Health Insurance Market Forecast 2019



leaving

Saudi enforcement is a key contributor to expected GWP & insured lives growth



Note: 2019 (F) excludes Umrah & Tourism GWP and lives estimates


Source: CCHI Annual Reports & Bupa Arabia estimates

Future Growth Opportunities in Health Insurance by 2023

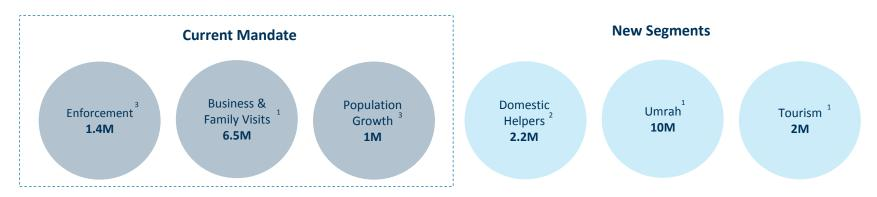
بوبا بوبا

Potential addition of c.23m lives to the private healthcare sector

2018 Contributors to the Private Healthcare Sector



Expected contributors to lead the health insurance growth by 2023



1) GWP/life 100-150 SAR

2) GWP/life 400-500 SAR

3) GWP/life 1000-2000 SAR

Source: CCHI data & Bupa estimates

Agenda



- Financial Performance
- Market Outlook
- Other Highlights
- Abbreviations & Glossary

Other Highlights



STC الاتصالات السعودية	STC Contract	STC has appointed Bupa Arabia to provide health insurance services to its employees, and their families for one year effective October 5, 2019.
	New Insurance Product	Bupa Arabia has recently introduced "Bupa Munsha'at", a new insurance product targeting SMEs in the Kingdom of Saudi Arabia. It offers three new insurance categories for customers: Essential, Classic and Premium.
خوالمند غوالمند	Renewal of SABIC Contract	Bupa Arabia has received the confirmation to renew its contract as the health insurance provider for SABIC to provide health insurance for its employees and their families for one year starting July 4,2019.
	Aramco TPA	Bupa Arabia expanded Aramco's TPA coverage to the Central region on September 1, 2019.
A STATE OF THE STA	Zakat and Tax Update	Bupa Arabia has updated its accounting policy to account for zakat and income taxes in the income statement based on the recent instructions issued by SAMA.
	Awards	 Best Investor Relations Insurance Company Saudi Arabia 2019 (GBO) Best Healthcare Insurance Service Provider and Investor Relations Saudi Arabia 2019 (IFM) Ranked 1st in FY16 public disclosure & transparency CGI (Alfaisal University)

Agenda



- Financial Performance
- Market Outlook
- Other Highlights
- Abbreviations & Glossary

Abbreviations



BDP Bad Debt Provision

CCHI Council Of Cooperative Health Insurance

CGI Corporate Governance Index

EBT Earnings Before Tax

FY Full Year

GBO Global Business Outlook

G&A General And Administrative ExpensesGOSI General Organization for Social Insurance

GWP Gross Written Premium

H Half

IFM International Finance Magazine
KPI Key Performance Indicator

MoL Ministry of Labor

NEP Net Earned Premiums

OCP Outstanding Claims Provision (Known As Technical Reserve)

Q Quarter

SABIC Saudi Basic Industries Corporation
SAMA Saudi Arabian Monetary Agency
S&M Selling And Marketing Expenses
SME Small & Medium Enterprises
STC Saudi Telecom Company

TPA Third Party Administration
TTM Trailing Twelve Months

YoY Year on Year



Understanding our Financial Statements

A customer buys a one-year medical insurance policy for SR 5,000 on July 1, 2017.

The coverage ends on June 30, 2018. The annual reporting period for the business in this example is for the year ended December 31, 2017.

А	Gross written premium (GWP)	5,000		When a customer buys a health insurance policy on July 1, the total premium for the duration of the contract assuming no additions or deletion is SR 5,000. This amount is classified as Gross Written Premium (GWP). Market share is measured using GWP.
В	Premiums ceded to reinsurers	-50	A*Reinsurance rate	The portion of risk that is transferred to a reinsurance company in exchange for a stated premium. In this case the reinsurer has been paid SR 50 and will be responsible for a specified risk according to the agreement with the reinsurer (reinsurance is mandatory per SAMA regulations)
С	Net written premium (NWP)	4950	A-B	The total value of the written premium that will be earned by the insurer during the duration of the contract (12 months) between July 1, 2017 and June 30, 2018
D	Unearned premium (UEP)	2475	C*50%	The portion of the premium that has not been earned in the reporting period and is recorded as a liability on the insurer's balance sheet. Since the contract was written on 1 July 2017, only half of the premium is earned in 2017
E	Net earned premium (NEP)	2475	C*50%	The net earned portion represents the expired i.e. completed amount of the net written premium; The portion of the total premium that was exposed to a potential claim loss during the completed period. If a customer is enrolled mid-year, as is the case in this example, then half of the exposure will be in the year he enrolled (2017) and half will be reflected in the year after (2018)



F	Gross claims paid	1825	
G	Reinsurance share	-25	F*%
H I	Net claims paid Outstanding claims provision (OCP)	1800	F-G Based on actuarial estimates

The actual amount of all paid claims on behalf of the customers. There are two types of claims;

- Provider claims on direct billing and to be refunded to the customer
- 2. Reimbursement claims requested by the member

A claim is a request for payment received by the insurer to pay for services that were provided by a health care professional to an insured member. A claim may be sent by a medical provider at which the treatment was offered as a provider claim, or directly submitted by the insured member as a reimbursement claim.

The portion of claims the reinsurers are responsible for in exchange for certain premium (as mentioned in Reinsurance ceded -B)

Net amounts paid for claims requests after deducting the reinsurer's share

The outstanding claims provision incudes the "Incurred But Not Reported" claims (IBNR), which is defined as all claims that have taken place but have not been reported yet, either because the claim was not yet received by the insurer, or it has been received but not yet processed or paid by the insurer. This is also referred to as an insurer's claims reserve, and is recorded as a liability on the insurer's balance sheet. Before final payment to providers, the insurer adjudicates the claims. This is the process by which the claim is compared to the patient's health plan benefits to verify that the required information is available to process the claim, that the claim is not a duplicate, that the insurer's rules and procedures have been followed, and that the procedures performed or the services provided are for covered benefits



J	Net claims incurred	2000	H+I	All payment requests received from hospitals or members to pay for a certain service or projected to be received for the duration of the earned portion of the contract (July 1, 2017 to Dec 31, 2017)
K	Underwriting result (Contribution)	475	E-J	The surplus of net earned premium less net claims incurred is the contribution. It measures profitability of the policy before accounting for overhead costs.
L	Costs and expenses	250		Includes selling & marketing, general & administration expenses, and regulatory levies, etc.
M	Underlying trading results	725	K-L (excluding non- recurring item)	The total profit excluding one-time charges and investment income
N	Surplus from insurance operations	225	K-L	The excess amounts from the earned premium less the medical costs and all expenses (including non-recurring items) plus other income (i.e. insurance operations, investment income and all other sundry income)
0	Distribution of surplus (Cooperative Distribution)	22.5	N*10%	The SAMA regulatory required surplus to be distributed to policyholders is 10% of the surplus from insurance operations and the full surplus is distributed as follows: Transfer to Policyholders' payables 10% Transfer to Shareholders' operation 90%
Ratios	Loss ratio (LR)	81%	J/E	The net claims incurred divided by the net earned premium. It measures the % of medical claims cost versus the earned portion of all policyholders
	Expense ratio	10%	L/E	The operating expenses divided by the net earned premium
	Combined ratio	91%	(J+L)/E	The loss ratio plus the expense ratio. It is a proxy for the surplus from insurance operations



Understanding Bupa Arabia's Balance Sheet

Goodwill Goodwill represents the intangible asset which resulted from the Bupa Arabia purchase of the Saudi Health insurance portfolio from Bupa Middle East Limited E.C. in accordance with the assessment by SAMA and the

prescribed SAMA guidelines of 2008. The insurance portfolio transfer agreement was completed during 2009

Fixed Assets Fixed assets include the company's investment in new retail outlets, IT, and fixtures, equipment, machinery, etc.

Cash & Investments All cash in the banks, investments, and statutory deposits

Working Capital The working capital represents the operating liquidity available to the organization. The current assets include

the receivables, net of bad debt provision, deferred acquisition costs, and other pre-paid expenses. The current liabilities include the technical reserves of outstanding claims provision (OCP) and unearned premium (UEP) and other accrued liabilities. Unlike many businesses, working capital is not favourable in an insurance business. This

is because the premium is usually received before the claims liabilities are incurred and ultimately paid

Equity Shareholders' equity represents the paid up capital, plus retained earnings, statutory reserve, and is net of

accumulated Zakat/Income tax charges since inception

Borrowings Generally speaking, insurance companies do not need the support of bank borrowings due to the favourable

funding of working capital by customers

THANK YOU

Bupa Arabia

Business Advisory & Investor Relations

Tel: +966 920 000 456 **Ext:** 3583

ba.bair@bupa.com.sa www.bupa.com.sa