

Bupa Arabia FY 2021 – Earnings Conference Call & Webcast

April 6th, 2022



Disclaimer



This presentation has been prepared by the management of Bupa Arabia ("The Company"). It does not constitute or form part of, and should not be construed as, an offer, solicitation or invitation to subscribe for, underwrite or otherwise acquire, any securities of the Company or any member of its group nor should it or any part of it form the basis of, or be relied on in connection with, any contract to purchase or subscribe for any securities of the Company or any member of its group, nor shall it or any part of it form the basis of or be relied on in connection with any contract or commitment whatsoever.

The information included in this presentation has been provided to you solely for your information and background and is subject to updating, completion, revision and amendment and such information may change materially. Unless required by applicable law or regulation, no person is under any obligation to update or keep current the information contained in this presentation and any opinions expressed in relation thereto are subject to change without notice. No representation or warranty, express or implied, is made as to the fairness, accuracy, reasonableness or completeness of the information contained herein. Neither Bupa Arabia nor any other person accepts any liability for any loss howsoever arising, directly or indirectly, from this presentation or its contents.

This presentation may include forward-looking statements that reflect the Company's intentions, beliefs or current expectations concerning, among other things, the Company's results of operations, financial condition, liquidity, performance, growth, strategies and the industry. These forward-looking statements are subject to risks, uncertainties and assumptions and other factors that could cause the Company's actual results of operations, financial condition, liquidity, performance, prospects, growth or opportunities, as well as those of the markets it serves or intends to serve, to differ materially from those expressed in, or suggested by, these forward-looking statements. The Company cautions you that forward-looking statements are not guarantees of future performance and that its actual results of operations, financial condition and liquidity and the development of the industry in which the Company operates may differ materially from those made in or suggested by the forward-looking statements contained in this presentation. In addition, even if the Company's results of operations, financial condition, liquidity and growth and the development of the industry in which the Company operates are consistent with the forward-looking statements contained in this presentation, those results or developments may not be indicative of results or developments in future periods. The Company and each of its directors, officers and employees expressly disdaim any obligation or undertaking to review, update or release any update of or revisions to any forward-looking statements in this presentation or any change in the Company's expectations or any change in events, conditions or circumstances on which these forward-looking statements are based, except as required by applicable law or regulation.

The distribution of this document in certain jurisdictions may be restricted by law and persons into whose possession this document comes should inform themselves about and observe any such restrictions.

This document and any materials distributed in connection with this document are not directed to, or intended for distribution to or use by, any person or entity that is a citizen or resident or located in any locality, state, country or other jurisdiction where such distribution, publication, availability or use would be contrary to law or regulation or which would require any registration or licensing within such jurisdiction.



1 Strategic Framework

2 Financial Performance

Agenda

3 Market Outlook

4 Other Highlights



Strategic Framework

Strategic Framework

We consistently strive to reflect what we stand for in everything we do





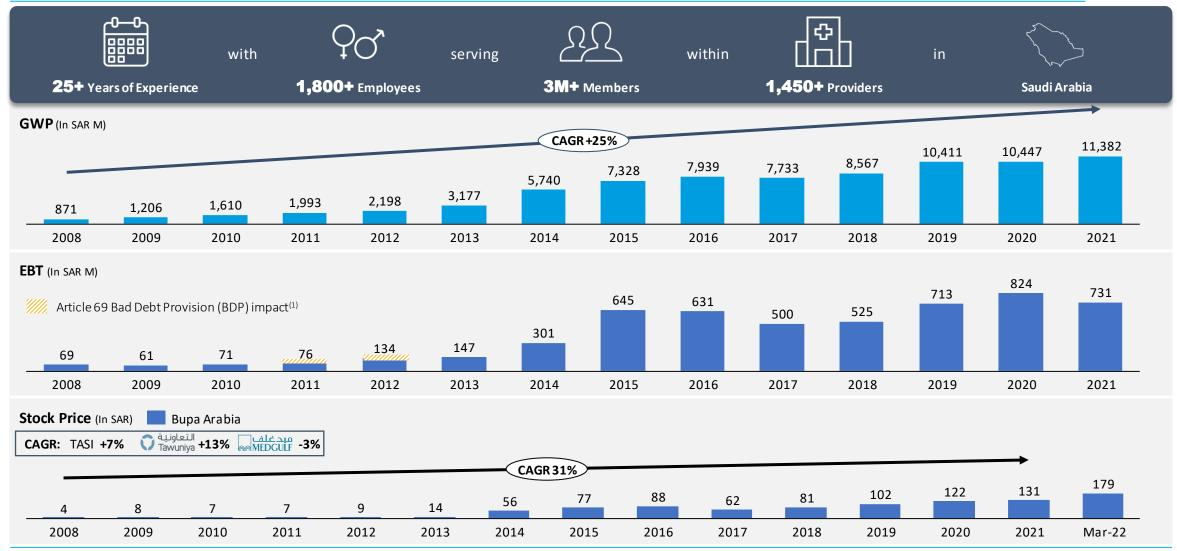


Financial Performance

Bupa Arabia at a Glance



Robust profitability growth & significant value creation for shareholders



Note(s): (1) Profit fluctuation in 2011 and 2012 is due to BDP treatment in line with interpretation of Article 69, where a BDP provision of SAR 34M was taken in 2011 and BDP recovery of SAR 20M was made in 2012. (2) Impact of increase in capital, by SAR 400M in 2015 and 2018, on the stock price have been reflected retrospectively.

Financial Highlights



EBT FY 2021 dropped by 11% as a result of LR deterioration by 4 pps YoY



INTERNAL Internal

Note(s): (1) Earnings before taxes and zakat, or EBT, represents net income attributed to the shareholders.



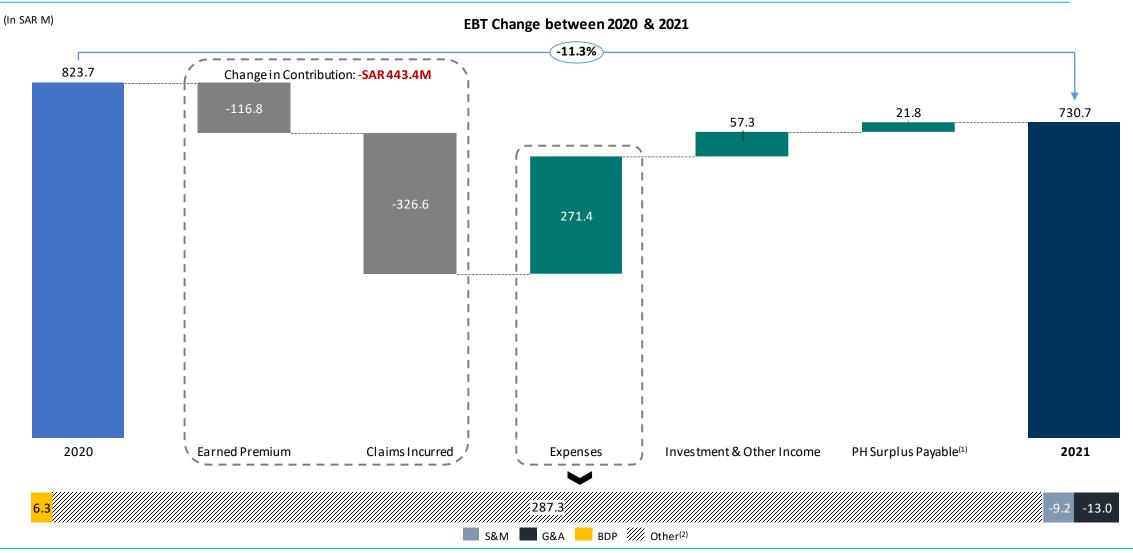
Expense ratio



EBT

بوب Bupa

EBT decline partially offset by favorable movements in expenses and investment income

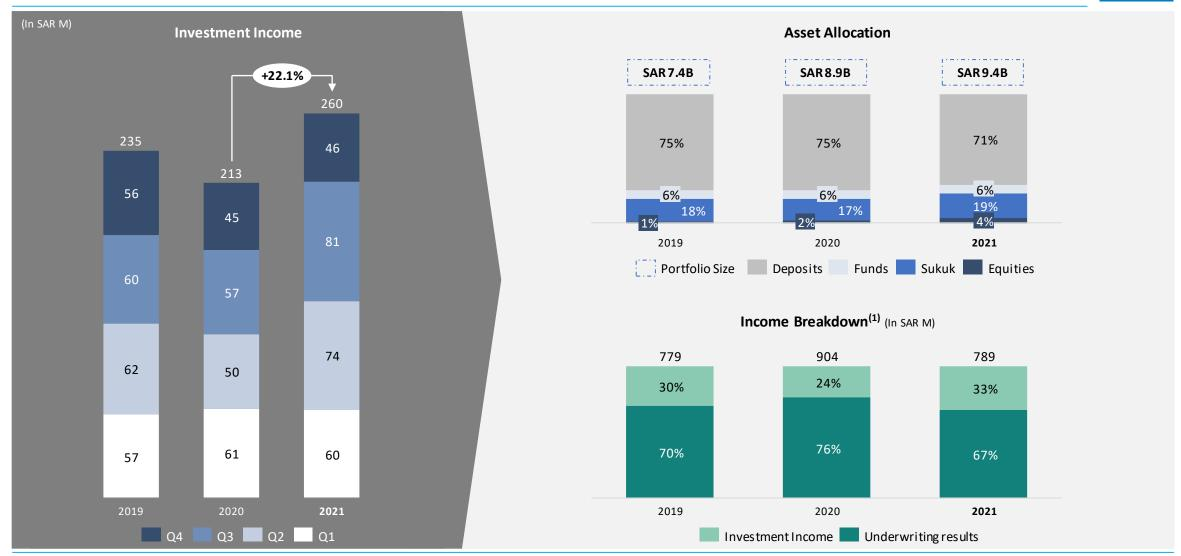


Note(s): (1) PH: Policyholders' share of surplus from insurance operation. (2) Other represents policy acquisition cost (internal & external commission).

Investment Portfolio and Results



Resilient investment income through increased duration, further diversification, and capital gains

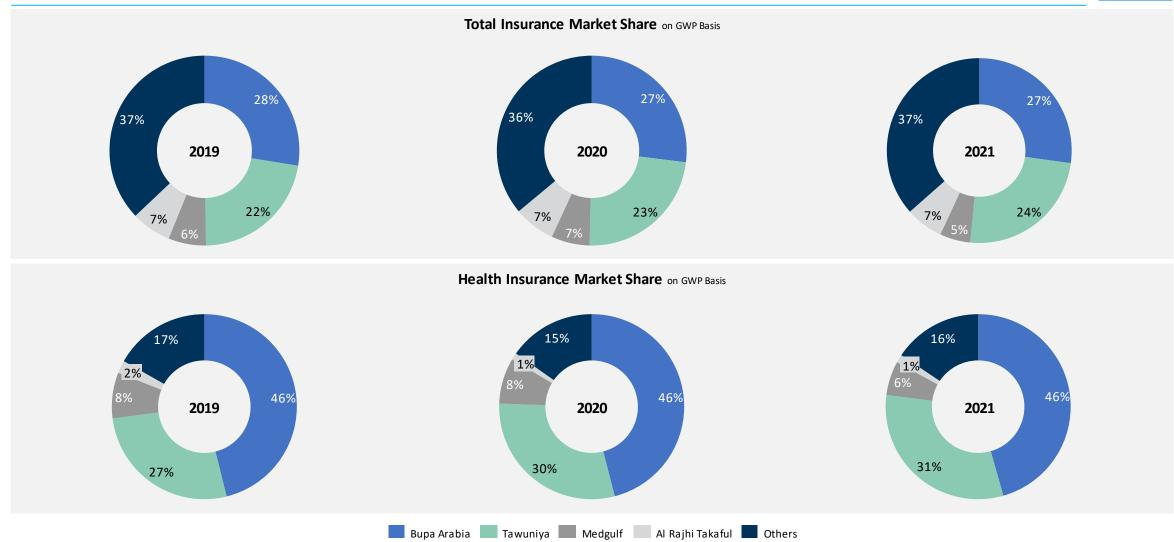


Note(s): (1) Income breakdown represents net income attributed to the shareholders and policyholders.

Market Share & Positioning



Bupa Arabia maintains market leadership as of 2021

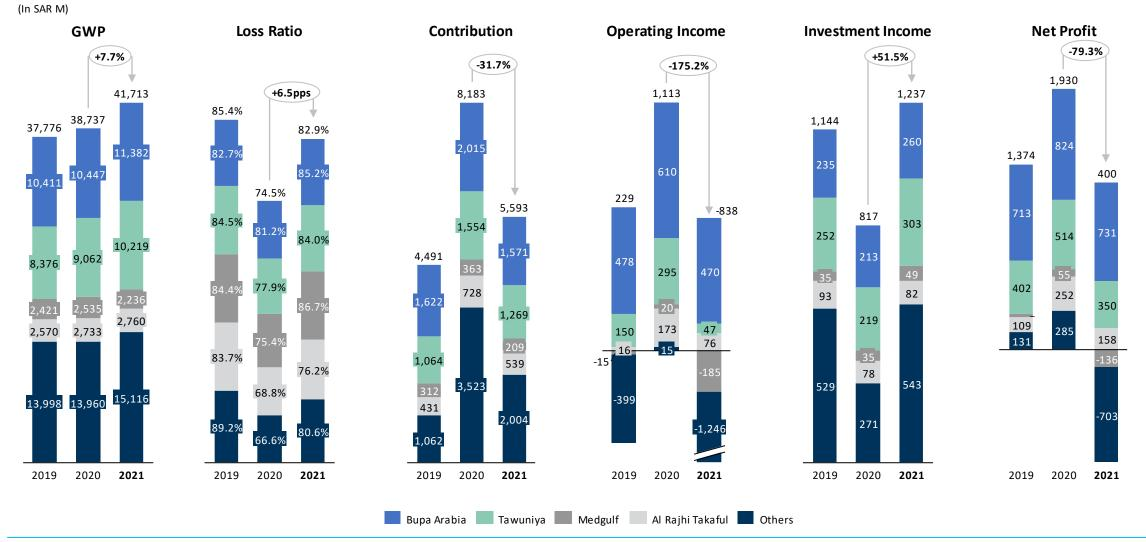


Source(s): Respective insurance companies' filings; Others based on estimates.

Total Insurance Market



Lower profitability due to deteriorated contribution levels despite significant growth in investment returns

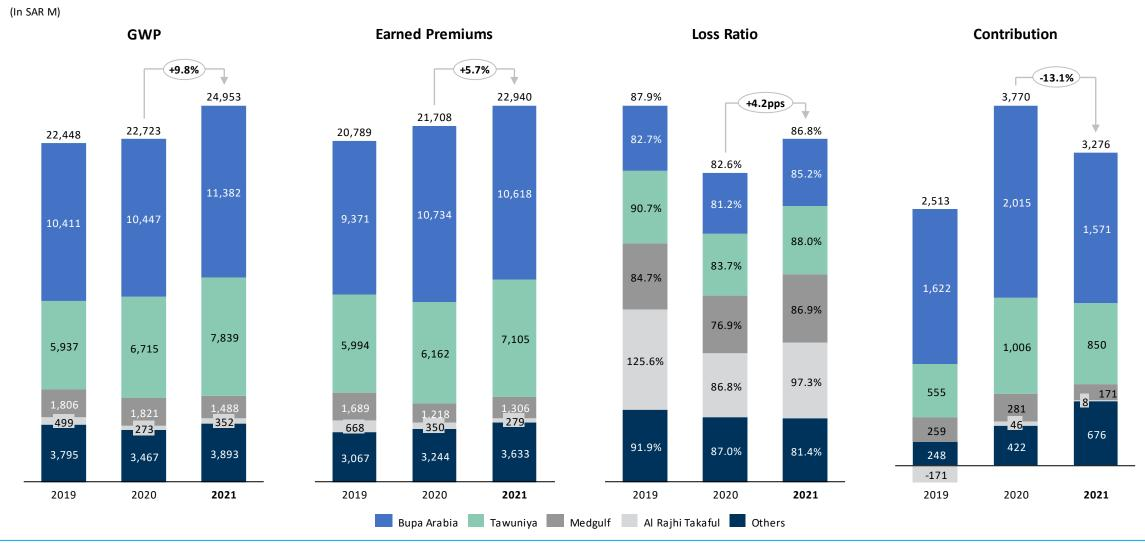


Source(s): Respective insurance companies' filings; Others based on estimates.

Health Insurance Market



Contribution dropped by 13% due to LR deterioration on back of surge in claims and challenging pricing environment

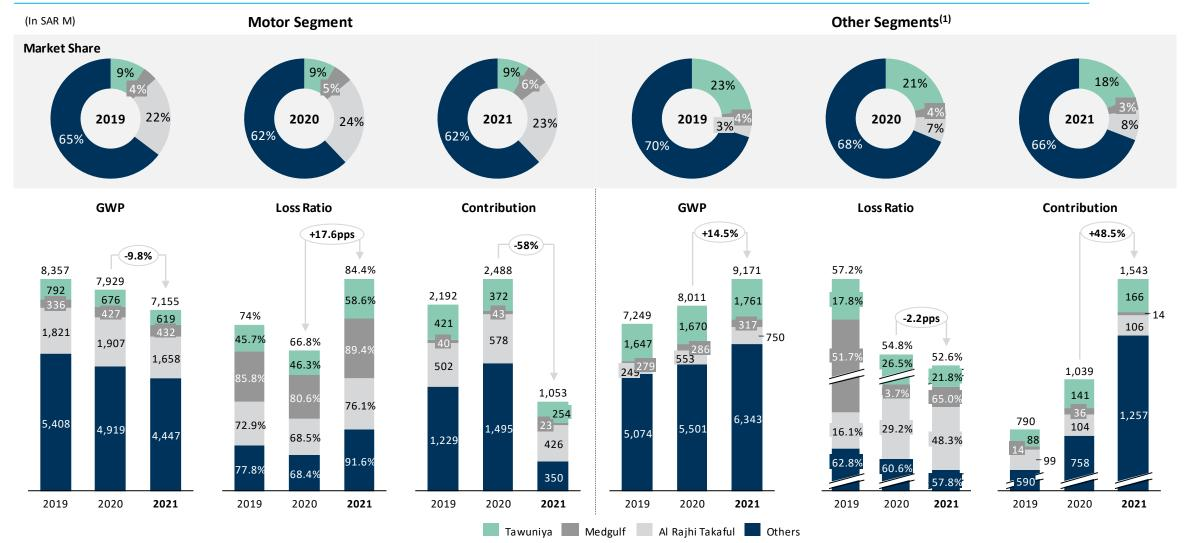


General note: Tawuniya Medical insurance results are inclusive of Umrah product. Source(s): Respective insurance companies' filings, Others based on estimates

Non-health Insurance Market



Significant drop in motor contribution, while other segments show favorable performance

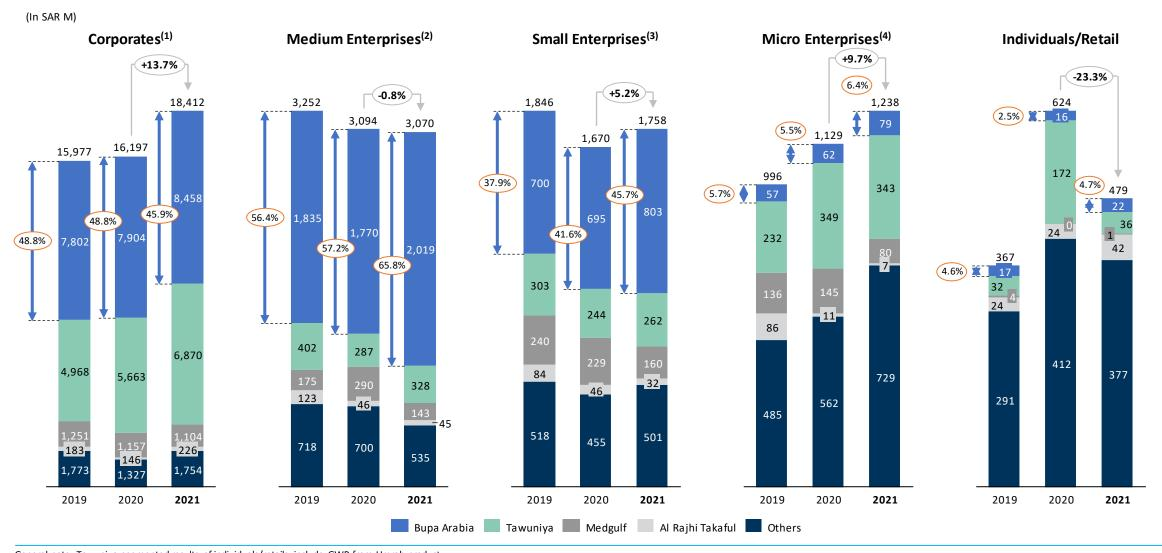


Note(s): (1) Other segments include mainly Life, Marine, P&C and others. Source(s): Respective insurance companies' filings; Others based on estimates.

Health Insurance Market – GWP Segmentation



Bupa Arabia continues to be the preferred health insurer for corporates and SMEs



INTERNAL

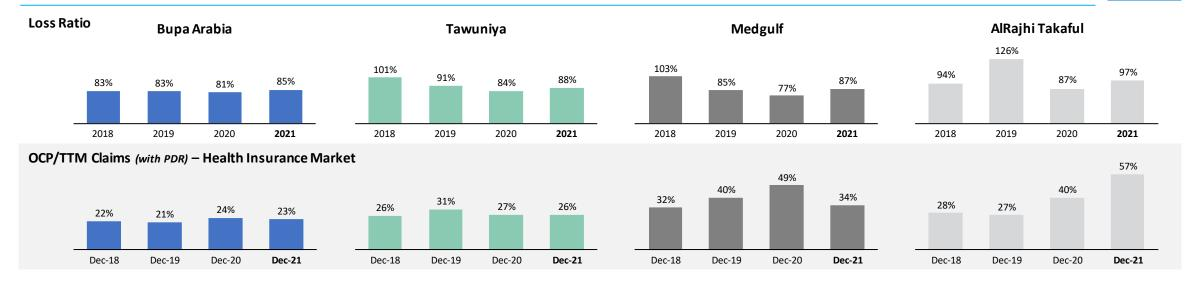
Internal

Loss Ratio & Technical Reserves

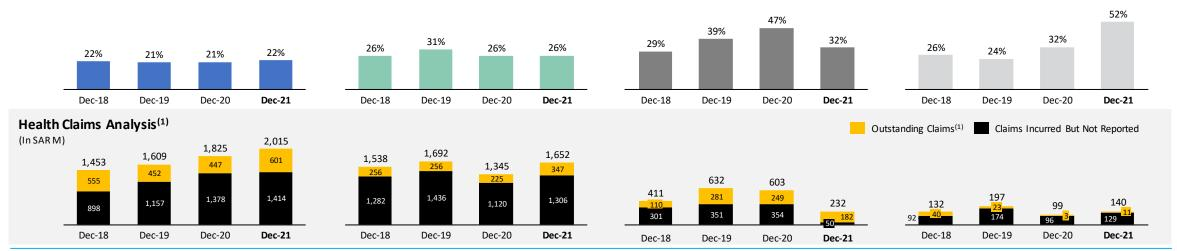


16

Bupa Arabia continues to report healthy LR and consistent reserve ratios



OCP/TTM Claims (without PDR) - Health Insurance Market



Note(s): (1) Outstanding claims represent claims received from hospitals but not settled yet Source(s): Respective insurance companies' filings

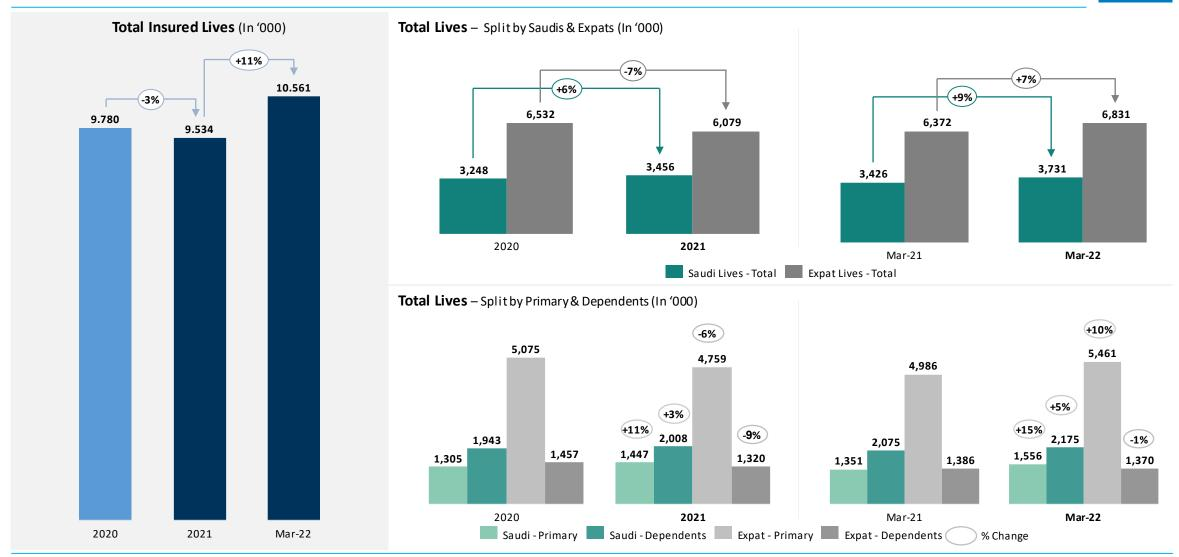


Market Outlook

Saudi Health Insurance Market Trends (1/2)



Insured lives dropped by 2.8% in 2021 due to expats exodus while 2022 shows signs of market recovery (+11% in Q1 22)



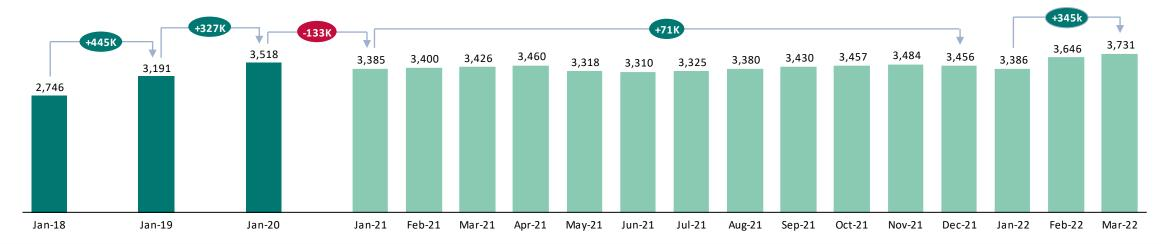
Source(s): GSTAT; GOSI; MoL; CHI; Bupa Arabia estimates

Saudi Health Insurance Market Trends (2/2)

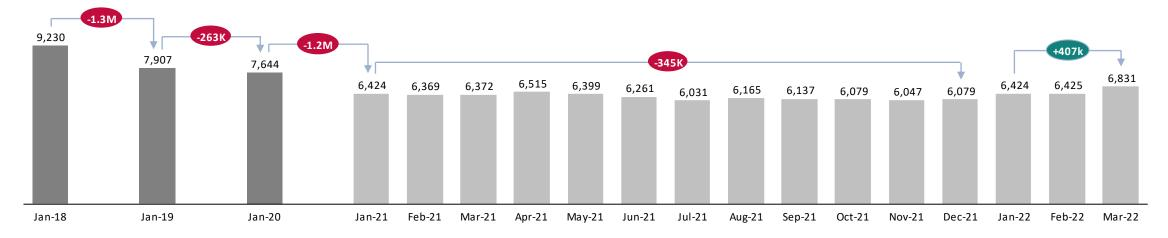


Expat departure slowed down in 2021 coupled with 2022 showing promising start

Saudis (In '000)



Expats (In '000)

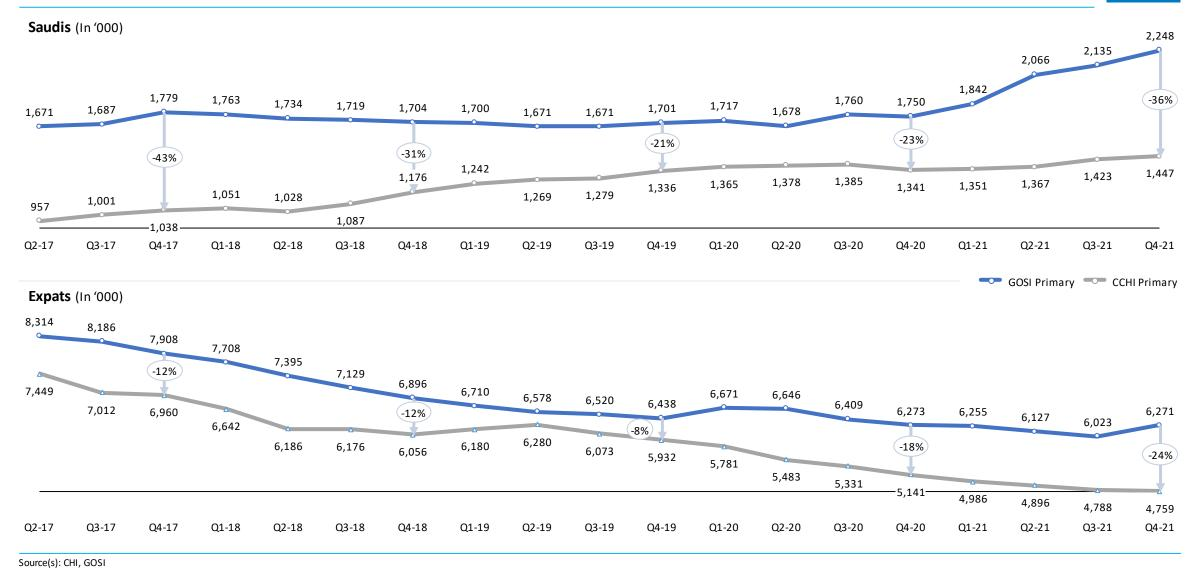


Source(s): CHI

Gap & Enforcement Explained



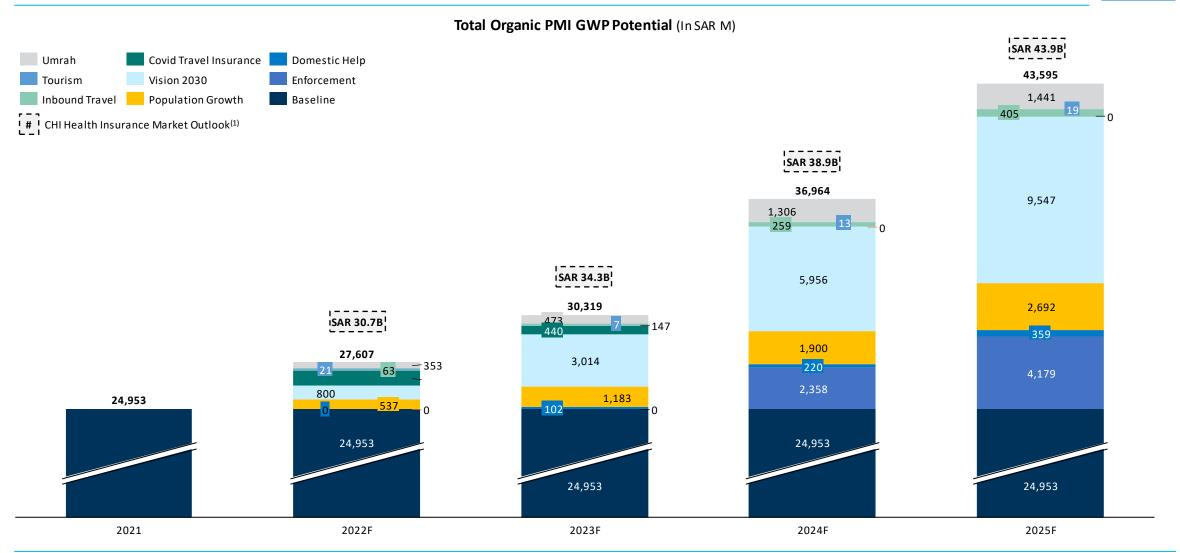
Gaps remain in the private sector with (c.801K) primary Saudis and (c.1.5M) primary Expats without PMI



Future Growth Opportunities in Health Insurance



Potential PMI growth of ~SAR 20B by 2025 despite current challenging realities



Note(s): (1) Annual Report of Council of Health Insurance 2020 "page 62" (2) Inflation & Article 11 are calculated based on 8.5%, 6% and 5.5% for 2021, 2022 and 2023 respectively and 5% for 2024-25 of annual GWP baseline. (3) Umrah and Travel products are led by Tawuniya. (4) Enforcement refers to the mandatory medical coverage of GOSI Primary and dependents. (5) Domestic Help not currently mandated. (6) Other Vision 2030 is based on two assumptions (i) Growth in the population by a CAGR of 1.8% based on FY20(A) and FY30(F) and (ii) Growth in the % of insurable market from 3 0% in FY20 to 40% in FY25 with Vision 2030 programs.

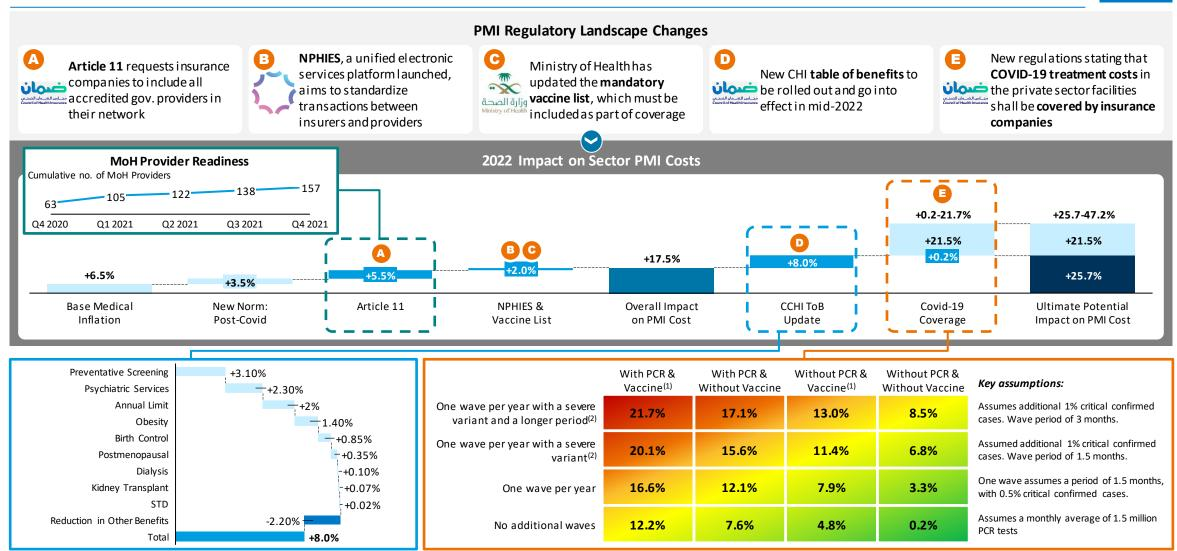


Other Highlights

PMI Market Challenges



Current PMI market realities and changing regulatory landscape with unprecedented cost implications



Note(s): (1) Vaccination cost does not include ethe consultation cost. (2) Depends on the severity of the variant and how long the wave period is. Source(s): Middle East Insurance Review; Respective Companies' Filings; Bupa Arabia Analysis

Business & Regulatory Highlights



24

Many reforms are being undertaken by the Kingdom that support the insurance sector and is in line with it's 2030 vision



Bupa Arabia participated in the recent InsureTek Middle East 2022 International Conference, considered to be one of the most important regional events spotlighting digitization and innovation in the insurance industry. Bupa Arabia was one of the first companies in the Saudi insurance industry to establish an entire department for digital transformation in 2018, with the aim of developing digital services and innovative solutions.



Bupa Arabia announced the release of its new ecommerce feature, enabling online purchase of the Bupa family product through its application. Over the next few months, they intend to counite to enhance and add products to it's Bupa App.



Bupa Arabia announces it has received the no objection of the Saudi Central Bank to establish "Bupa Arabia Ventures", to participate and invest in enabling and activating the HealthTech and InsurTech sectors to benefit from the digital transformation supported by Vision 2030 and the Saudi Financial Sector Development Program.



Council for Health Insurance issued number of penalties on numerous employers for not complying with the bylaw of the health insurance, and the Council explained that these penalties came as a result of establishing the violation according to its databases, regarding not providing health insurance for their workers and their family members' who should be included based on the health insurance policy. The charged employers were previously warned many times.



The Council of Health Insurance mandated insurance companies to bear the coverage of all expenses, resulting from the use of private healthcare providers, related to suspected and confirmed infection of Covid-19 starting from Mar. 14th, 2022.



Council of health insurance is supervising the implementation of it's Basic Health Insurance policy criteria targeting seven key objectives based on the vision of the Council to be an international leader in promoting preventive therapy and enhancing the quality and efficiency of health care services for health insurance beneficiaries. This policy represents the basic level of insurance cover granted to the insured individual. (1)



The Saudi Central Bank (SAMA) announces the issuance of the rules governing, forming and managing health insurance risk pools through brokers. Proceeding from the central bank's ongoing efforts to develop the insurance sector, support SMEs and facilitate access to suitable insurance coverage at affordable prices.



Approval on amending articles no. 2, 3, 6, 19, 20 and 21 of the Cooperative Insurance Companies Control Law, with the intention of boosting SAMA's role to maintain the rights of the insured, beneficiaries and investors. These amendments are meant to boost innovation in the insurance industry, improve the client's experience and awareness, and further enhance compliance and governance.

Source(s): CHI, SAMA, Argaam, Arab News (1) https://CHI.gov.sa/en/AboutCHI/Rules/document/Basic%20Health%20Insurance%20Policy%20Final%20version%20to%20be%20enforced%20on%201-7-2022.pdf



Achievements & Awards



Bupa Arabia has been recognized with multiple awards in 2021, including the LinkedIn Talent Awards for MENA region





Brand Finance 2021 Ranking

Most valuable insurance brand in the Middle East (Ranking 1st) Ranked amongst the top 10 strongest brands in Saudi Arabia



InsureTek Middle East 2021

Medical Insurance Company of the Year Best Healthcare Insurance Innovation



LinkedIn Talent Awards for 2021 MENA Region

Best Employer Brand (500 - 2,000 Employees)



International Finance Awards 2021

Best Investor Relations Insurance Company
Best Health Insurance Company – Saudi Arabia



CIPD Middle East People Awards

Employer of choice 2021 Best Employee Engagement Initiative 2021



8th Middle East Insurance Industry Awards

Health Insurance company of the year 2020 & 2021



Forbes List 2021

Tal Nazer ranked as one of the top 100 CEO in the Middle East Middle East's top 100 companies in 2021 (Ranking 58)



Global Brand Magazine 2021

Best Insurance Mobile App Saudi Arabia



World Economic Magazine 2021

Best Insurance Company for Investor Relations Saudi Arabia Most innovative Health Insurance Product (Bupa Parents)



International Business Magazine Awards 2021

Best Health Insurance Company
Best Health Insurance CEO of the year Saudi Arabia



Gulf Sustainability Awards 2021

Best Workplace and HR Practices



Global Business Outlook

Best Healthcare Insurance Service Provider 2020 Best Digital Innovation in Insurance Sector 2020



Q&A

Speakers:



Nader Ashoor Chief Financial Officer



Ali Sheneamer
Chief Business Development Officer



Ahmed Bajunaid
Director
Asset Management & Business Advisory



Mohsen Jawhar
Head
Business Advisory & Investor Relations

Thank you







Appendix





Board of Directors & Chief Executive Team

Board of Directors





Engr. Loay Hisham Nazer Chairman



David Martin Fletcher Vice-Chairman



Martin Houston Board Member



Dr. Abdulla Elyas Board Member - Independent



Huda M. Bin GhosonBoard Member - Independent



Ziad AlgwaizBoard Member - Independent



Nigel SullivanBoard Member



Tal Hisham NazerBoard Member



Nader Ashoor Board Member

Chief Executive Team





Tal Hisham Nazer Chief Executive Officer



Nader Ashoor Chief Financial Officer



Ali Sheneamer
Chief Business Development Officer



Amro Shawli Chief Risk Officer



Tariq AlamoudiChief Human Resources Officer



Mohamed El Missaoui Chief Operations Officer



Atef Mufti Chief Sales Officer



Abbreviations & Glossary

Abbreviations



BDP Bad Debt Provision

C Circa

CHI Council Of Cooperative Health Insurance
CIPD Chartered Institute of Personnel Development

CMA Capital Market Authority
CMT Crisis Management Team
CR Commercial Registration
EBT Earnings Before Tax

F Forecast
FY Full Year

G&A General And Administrative Expenses
GAZT General Authority for Zakat and Tax
GOSI General Organization for Social Insurance

GWP Gross Written Premium

IFM International Finance Magazine
KPI Key Performance Indicator
MoC Ministry of Commerce
MOE Ministry of Education
MoH Ministry of Health
MOL Ministry of Labor
NEP Net Earned Premiums

NHIC National Center for Health Information

OCP Outstanding Claims Provision (Known As Technical Reserve)

PDR Premium Deficiency Reserves
PMI Performance Market Indicator

PPS Percentage Points

Q Quarter

SAMA Saudi Arabian Monetary Agency
S&M Selling And Marketing Expenses
SME Small & Medium Enterprises
TTM Trailing Twelve Months

YoY Year on Year



<u>Understanding our Financial Statements</u>

A customer buys a one-year medical insurance policy for SR 5,000 on July 1, 2020. The coverage ends on June 30, 2021. The annual reporting period for the business in this example is for the year ended December 31, 2020.

А	Gross written premium (GWP)	5,000		When a customer buys a health insurance policy on July 1, the total premium for the duration of the contract assuming no additions or deletion is SR 5,000. This amount is classified as Gross Written Premium (GWP). Market share is measured using GWP.
В	Premiums ceded to reinsurers	-50	A*Reinsurance rate	The portion of risk that is transferred to a reinsurance company in exchange for a stated premium. In this case the reinsurer has been paid SR 50 and will be responsible for a specified risk according to the agreement with the reinsurer (reinsurance is mandatory per SAMA regulations)
С	Net written premium (NWP)	4950	A-B	The total value of the written premium that will be earned by the insurer during the duration of the contract (12 months) between July 1, 2020, and June 30, 2021
D	Unearned premium (UEP)	2475	C*50%	The portion of the premium that has not been earned in the reporting period and is recorded as a liability on the insurer's balance sheet. Since the contract was written on 1 July 2020, only half of the premium is earned in 2020
E	Net earned premium (NEP)	2475	C*50%	The net earned portion represents the expired i.e., completed amount of the net written premium; The portion of the total premium that was exposed to a potential claim loss during the completed period. If a customer is enrolled mid-year, as is the case in this example, then half of the exposure will be in the year he enrolled (2020) and half will be reflected in the year after (2021)



F	Gross claims paid	1825		The actual amount of all paid claims on behalf of the customers. There are two types of claims; 1. Provider claims on direct billing and to be refunded to the customer 2. Reimbursement claims requested by the member A claim is a request for payment received by the insurer to pay for services that were provided by a health care professional to an insured member. A claim may be sent by a medical provider at which the treatment was offered as a provider claim, or directly submitted by the insured member as a reimbursement claim.
G	Reinsurance share	-25	F*%	The portion of claims the reinsurers are responsible for in exchange for certain premium (as mentioned in Reinsurance ceded -B)
Н	Net claims paid	1800	F-G	Net amounts paid for claims requests after deducting the reinsurer's share
l	Outstanding claims provision (OCP)	200	Based on actuarial estimates	The outstanding claims provision incudes the "Incurred But Not Reported" claims (IBNR), which is defined as all claims that have taken place but have not been reported yet, either because the claim was not yet received by the insurer, or it has been received but not yet processed or paid by the insurer. This is also referred to as an insurer's claims reserve and is recorded as a liability on the insurer's balance sheet. Before final payment to providers, the insurer adjudicates the claims. This is the process by which the claim is compared to the patient's health plan benefits to verify that the required information is available to process the claim, that the claim is not a duplicate, that the insurer's rules and procedures have been followed, and that the procedures performed, or the services provided

are for covered benefits



J	Net claims incurred	2000	H+I	All payment requests received from hospitals or members to pay for a certain service or projected to be received for the duration of the earned portion of the contract (July 1, 2020, to Dec 31, 2020)
К	Underwriting result (Contribution)	475	E-J	The surplus of net earned premium less net claims incurred is the contribution. It measures profitability of the policy before accounting for overhead costs.
L	Costs and expenses	250		Includes selling & marketing, general & administration expenses, and regulatory levies, etc.
M	Underlying trading results	725	K-L (excluding non-recurring item)	The total profit excluding one-time charges and investment income
N	Surplus from insurance operations	225	K-L	The excess amounts from the earned premium less the medical costs and all expenses (including non-recurring items) plus other income (i.e., insurance operations, investment income and all other sundry income)
0	Distribution of surplus (Cooperative Distribution)	22.5	N*10%	The SAMA regulatory required surplus to be distributed to policyholders is 10% of the surplus from insurance operations and the full surplus is distributed as follows: Transfer to Policyholders' payables 10% Transfer to Shareholders' operation 90%
Ratios	Loss ratio (LR)	81%	J/E	The net claims incurred divided by the net earned premium. It measures the % of medical claims cost versus the earned portion of all policyholders
	Expense ratio Combined ratio	10% 91%	L/E (J+L)/E	The operating expenses divided by the net earned premium The loss ratio plus the expense ratio. It is a proxy for the surplus from insurance operations



Understanding Bupa Arabia's Balance Sheet

Goodwill Goodwill represents the intangible asset which resulted from the Bupa Arabia purchase of the Saudi Health insurance portfolio from Bupa

Middle East Limited E.C. in accordance with the assessment by SAMA and the prescribed SAMA guidelines of 2008. The insurance portfolio

transfer agreement was completed during 2009

Fixed Assets Fixed assets include the company's investment in new retail outlets, IT, and fixtures, equipment, machinery, etc.

Cash & Investments All cash in the banks, investments, and statutory deposits

Working Capital The working capital represents the operating liquidity available to the organization. The current assets include the receivables, net of bad

debt provision, deferred acquisition costs, and other pre-paid expenses. The current liabilities include the technical reserves of outstanding

claims provision (OCP) and unearned premium (UEP) and other accrued liabilities. Unlike many businesses, working capital is not favourable in an insurance business. This is because the premium is usually received before the claim's liabilities are incurred and ultimately paid

Equity Shareholders' equity represents the paid-up capital, plus retained earnings, statutory reserve, and is net of accumulated Zakat/Income tax

charges since inception

Borrowings Generally speaking, insurance companies do not need the support of bank borrowings due to the favourable funding of working capital by

customers



INTERNAL Internal